

MAXCREAM 10T



Centrifugal Separator for Milk and Whey



PRODUCT

MAXCREAM 10T is a centrifugal separator configured as a concentrator for dairy application, with double paring discs, partial and total automatic discharge capabilities, and ready for Clean-In-Place (CIP).

MAXCREAM 10T is delivered as a skid, mounted on a platform and cabled with its own cabinet.

APPLICATION

MAXCREAM 10T has been designed by HAUS for the dairy industry, specifically for milk or whey separation.

Its purpose is to separate the fatty components from milk or whey, concurrently removing contaminating solids. MAXCREAM 10T produces:

- Milk or whey with reduced fat content (standardization) and free from solids
- Cream, with desired fat concentration (skimming, concentration)
- \bullet Sludge, composed of solid contaminants and as low as possible milk.

MAXCREAM 10T is also effective in somatic cell and spore reduction.

PROPERTIES

MAXCREAM 10T belongs to a new generation of separators, designed exclusively for dairy application.

Highest level of efficiency is achieved, whilst the product is treated gently, preserving high hygiene.

Thanks to advanced features like:

- High Rotational Speed: generating a huge centrifugal force, thanks to quality material and mechanics.
- Disc Stack: closely spaced discs of large diameter, creating a large surface of separation
- Submerged Feed Pipe: a system to introduce and accelerate the product gently, minimizing shear stress, oxygen pick-up and foaming
- Double Valve Discharge System: able to perform very fast and precise discharges, reducing the loss of milk and valuable components (fat, protein)
- Double Paring Disc Outlets with Counter-Pressure Valves: to regulate the separation and obtaining the required concentration of cream.
- Strict Hygienic Configuration: quality material, polished discs, fine treatment of contact surfaces to avoid product deposits, and an optional CIP system
- Easy Drive: VFD for smooth start and stops without friction clutch and with lowest possible energy consumption, PLC for automatic control of centrifuge separation and CIP sequence, HMI to adjust operational parameters and to monitor alarms.
- $\bullet \ \ \text{High Stability Basement, made in heavy cast iron covered with stainless steel cladding}$
- Skid Assembly, easy to put in place, ready to operate

APPLICATIONS

- hot milk separation
- whey separation
- milk and whey skimming
- milk standardization
- cream concentration
- buttermilk separation

PROPERTIES

- separation efficiency
- skimming efficiency
- cream concentration
- gentle treatment
- removal of solid
- efficient discharging
- hygienic design
- quality material
- CIP ready
- parameter setting
- energy saving

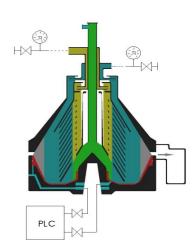


PRINCIPLES

WORK The product mixture is introduced into the bowl, where it is put into rotation. The centrifugal force results in the product mixture being separated according to density differences. The milk is forced to flow through tiny spaced discs, which allows the skimmed milk and the cream to flow in opposite directions.

> The skimmed milk overflows from the periphery through the heavy phase paring disc (centripetal pump), to exit under pressure. The lighter liquid flows in the center through the light phase paring disc, also exiting under pressure. The counter-pressure valves on the outlet pipes can be adjusted to regulate the liquid distribution inside the bowl.

> Heavier solid particles accumulate in the in the sludge volume of bowl periphery, from where they are discharged periodically. During partial discharge operation, only the sludge volume is emptied. Differently, the total discharge operation empties the entire bowl volume. Any sequence of partial and total discharge can be programmed into the PLC via the HMI interface, such that it is carried over by the automatic control system.



STANDART SETUP

- · separator assembled on skid
- · control panel with PLC and HMI
- operating water booster pump
- electrical motor with VFD
- set of special tools and parts for commissioning
- operator manuals

OPTIONAL EQUIPMENT

- flow control accessories
- product feed pump and feed valve
- CIP (Cleaning In Place) system

Bowl Hood and Sliding Piston

· Standardization unit

MAIN MATERIALS

Bowl Body

Discs

TECHNICAL DATA

Capacity, skimming*	up to10.000 L/h
Capacity, standardization**	up to 12.500 L/h
Bowl/ Sludge Volume	10,5 / 3,5 L
Installed Motor Power	15 kW
Separator weight (total,empty)	1100 kg
Bowl weight (alone,empty)	250 kg
Skid overall weight	1300 kg
Noise level	85 dB(A)
Dimension (LxW, H)	1500x1830, 1940

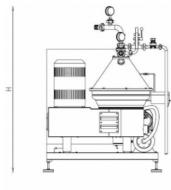
^{*} Corresponding to skimming hot milk with <0,05% residual fat

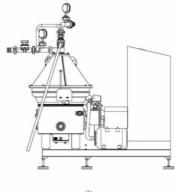
Other Contact Surfaces	AISI 304 EN1.4301
Cover, Sludge Collector	AISI 304 EN1.4301
Separator Frame	Cast Iron with Stainless Steel cladding
Control Panel	AISI 304 EN1.4301
Skid Platform	AISI 304 EN1.4301

EN 1.4418

Duplex EN1.4462

AISI 316 EN1.4401















^{**} Corresponding to standardization of hot milk